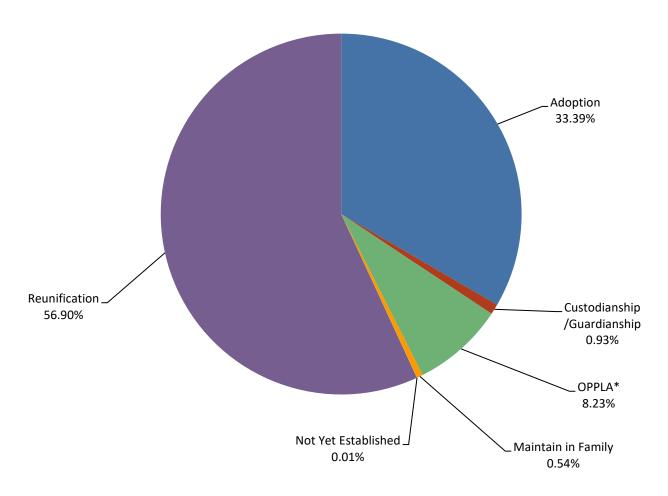


SFY2021 Permanency Goal for Children in Out of Home Placement

Statewide

	<u>JUL</u>	<u>AUG</u>	<u>SEP</u>	<u>OCT</u>	<u>NOV</u>	<u>DEC</u>	<u>JAN</u>	<u>FEB</u>	MAR	<u>APR</u>	MAY	<u>JUN</u>	<u>Avg</u>
Adoption	2,300	2,224	2,268	2,273	2,246	2,253	2,289	2,290	2,316	2,329	2,364	2,363	2,293
Custodianship /Guardianship	56	60	64	64	65	67	66	62	62	64	70	66	64
OPPLA*	562	526	533	535	563	561	560	582	594	601	599	564	565
Maintain in Family	37	46	44	50	45	52	45	36	32	22	17	21	37
Not Yet Established	0	0	0	0	0	0	0	0	0	0	1	0	1
Reunification	4,030	4,024	3,897	3,929	3,904	3,847	3,905	3,909	3,892	3,879	3,840	3,831	3,907
Total	6,985	6,880	6,806	6,851	6,823	6,780	6,865	6,879	6,896	6,895	6,891	6,845	

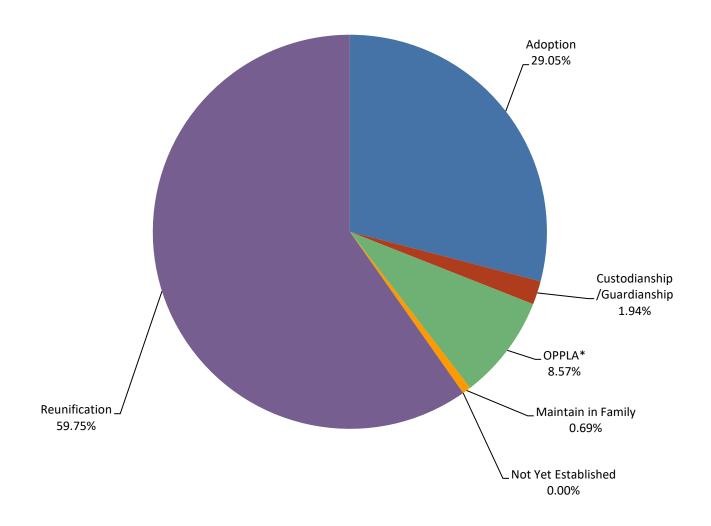


^{*}Other planned permanent living arrangement (OPPLA). This is a permanency option only when other options such as reunification, adoption, or guardianship have been ruled out.

7/29/2021 1:37 PM Page 1 of 7

Kansas City Region

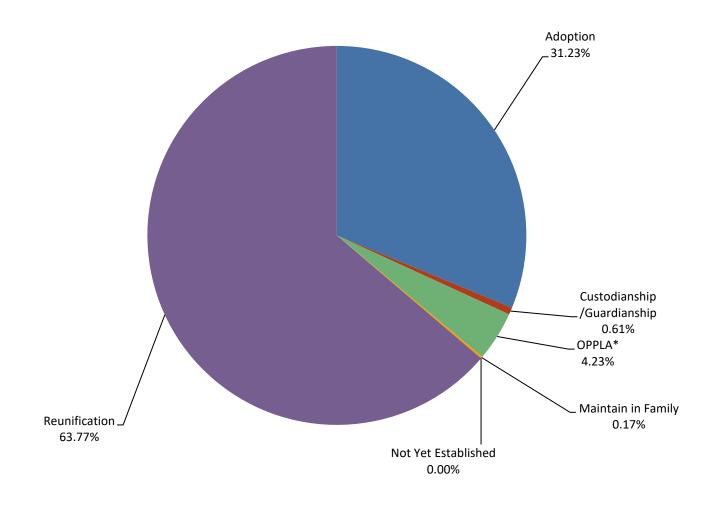
	<u>JUL</u>	<u>AUG</u>	<u>SEP</u>	<u>OCT</u>	NOV	DEC	<u>JAN</u>	<u>FEB</u>	MAR	<u>APR</u>	MAY	<u>JUN</u>	Avg
Adoption	422	395	417	413	408	427	441	444	439	432	436	439	426
Custodianship /Guardianship	25	24	26	29	28	35	32	32	32	29	25	24	28
OPPLA*	112	103	118	123	129	129	131	133	136	136	133	125	126
Maintain in Family	6	16	16	12	17	19	10	8	8	5	3	2	10
Not Yet Established	0	0	0	0	0	0	0	0	0	0	0	0	0
Reunification	915	938	857	898	888	875	887	865	867	839	831	856	876
Total	1,480	1,476	1,434	1,475	1,470	1,485	1,501	1,482	1,482	1,441	1,428	1,446	



^{*}Other planned permanent living arrangement (OPPLA). This is a permanency option only when other options such as reunification, adoption, or guardianship have been ruled out.

7/29/2021 1:37 PM Page 2 of 7

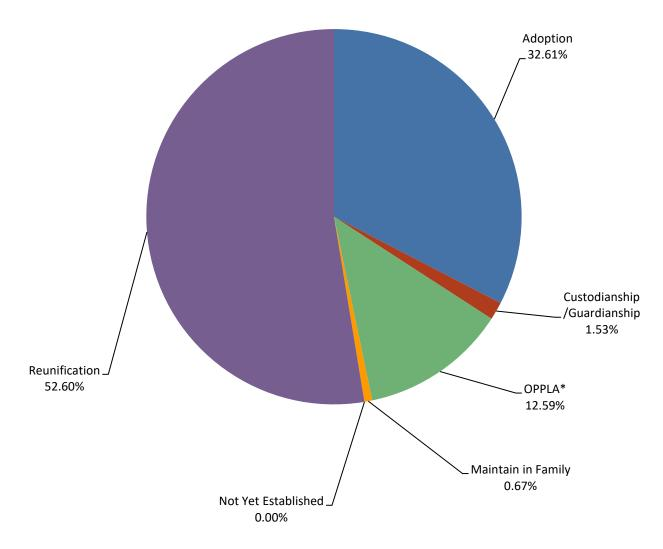
	<u>JUL</u>	<u>AUG</u>	<u>SEP</u>	<u>OCT</u>	NOV	<u>DEC</u>	<u>JAN</u>	<u>FEB</u>	MAR	<u>APR</u>	MAY	<u>JUN</u>	Avg
Adoption	283	275	282	290	290	289	294	291	296	302	299	297	291
Custodianship /Guardianship	5	7	6	6	6	5	5	4	4	6	7	7	6
OPPLA*	36	31	31	32	31	32	38	45	46	49	48	53	39
Maintain in Family	3	2	1	1	1	2	2	1	1	2	0	1	2
Not Yet Established	0	0	0	0	0	0	0	0	0	0	0	0	0
Reunification	562	566	589	583	586	586	587	596	614	611	627	614	593
Total	889	881	909	912	914	914	926	937	961	970	981	972	



7/29/2021 1:37 PM Page 3 of 7

^{*}Other planned permanent living arrangement (OPPLA). This is a permanency option only when other options such as reunification, adoption, or guardianship have been ruled out.

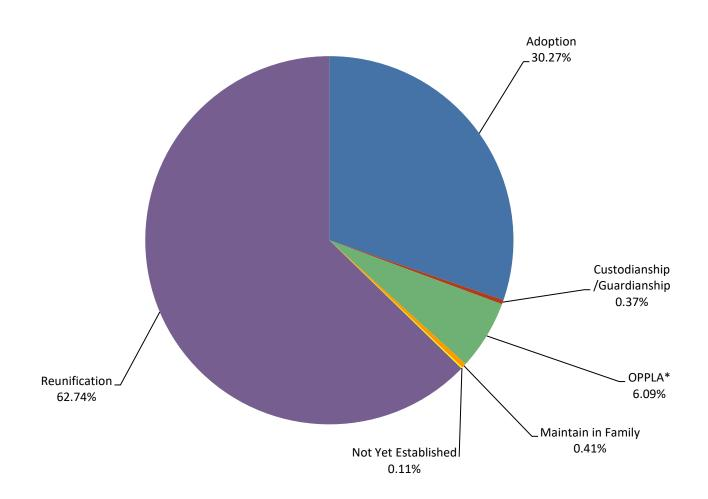
	<u>JUL</u>	<u>AUG</u>	<u>SEP</u>	<u>OCT</u>	NOV	<u>DEC</u>	<u>JAN</u>	<u>FEB</u>	MAR	<u>APR</u>	MAY	<u>JUN</u>	Avg
Adoption	243	233	234	239	249	242	240	245	248	252	250	258	244
Custodianship /Guardianship	12	13	15	13	12	10	9	8	9	10	16	11	12
OPPLA*	93	85	84	86	92	94	96	97	97	104	106	98	94
Maintain in Family	5	4	4	4	5	7	7	7	7	2	2	6	5
Not Yet Established	0	0	0	0	0	0	0	0	0	0	0	0	0
Reunification	454	421	398	390	380	384	407	399	385	389	366	357	394
Total	807	756	735	732	738	737	759	756	746	757	740	730	



^{*}Other planned permanent living arrangement (OPPLA). This is a permanency option only when other options such as reunification, adoption, or guardianship have been ruled out.

7/29/2021 1:37 PM Page 4 of 7

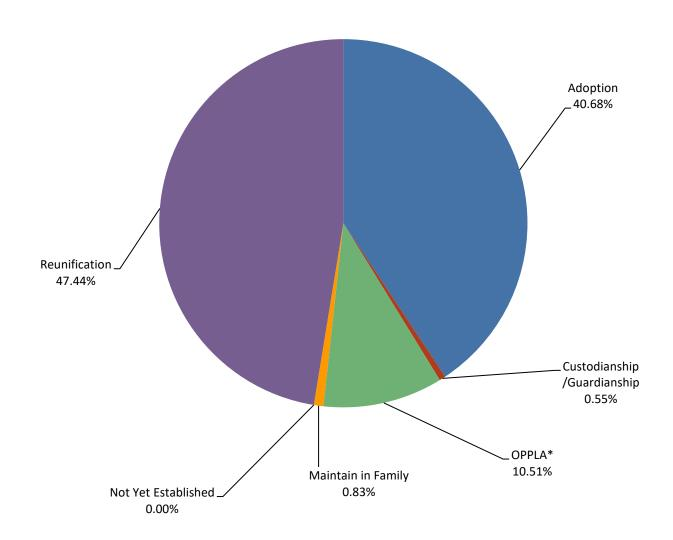
	<u>JUL</u>	<u>AUG</u>	<u>SEP</u>	<u>OCT</u>	NOV	DEC	JAN	<u>FEB</u>	MAR	<u>APR</u>	MAY	<u>JUN</u>	Avg
Adoption	259	250	247	253	260	267	269	270	282	285	305	297	270
Custodianship /Guardianship	1	1	1	1	2	2	4	4	4	6	7	7	3
OPPLA*	51	51	50	50	56	56	50	62	62	60	56	49	54
Maintain in Family	5	4	6	6	3	4	4	2	2	4	2	2	4
Not Yet Established	0	0	0	0	0	0	0	0	0	0	1	0	1
Reunification	570	575	571	576	584	562	563	559	541	556	542	524	560
Total	886	881	875	886	905	891	890	897	891	911	913	879	



7/29/2021 1:37 PM Page 5 of 7

^{*}Other planned permanent living arrangement (OPPLA). This is a permanency option only when other options such as reunification, adoption, or guardianship have been ruled out.

	<u>JUL</u>	<u>AUG</u>	<u>SEP</u>	<u>OCT</u>	NOV	DEC	<u>JAN</u>	<u>FEB</u>	MAR	<u>APR</u>	MAY	<u>JUN</u>	Avg
Adoption	502	493	479	488	468	469	480	468	456	452	459	448	472
Custodianship /Guardianship	4	6	7	6	9	7	8	5	4	6	6	8	6
OPPLA*	140	129	126	117	121	116	111	119	125	125	123	111	122
Maintain in Family	9	10	8	12	9	12	12	8	12	6	9	9	10
Not Yet Established	0	0	0	0	0	0	0	0	0	0	0	0	0
Reunification	600	589	574	570	544	509	516	540	545	548	530	538	550
Total	1,255	1,227	1,194	1,193	1,151	1,113	1,127	1,140	1,142	1,137	1,127	1,114	

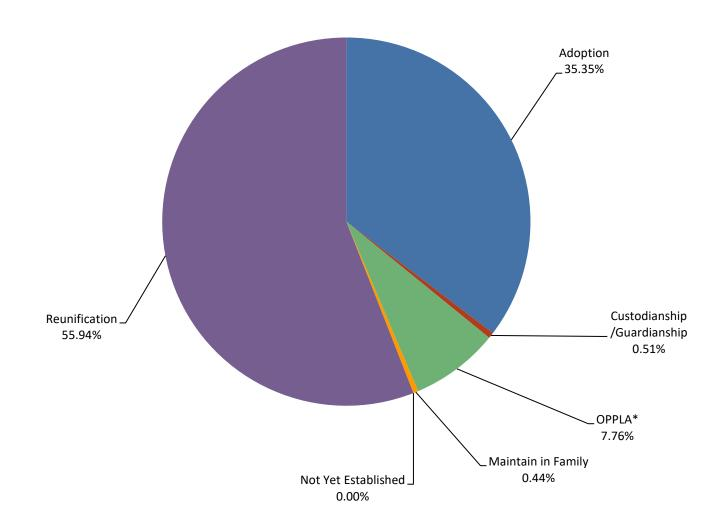


^{*}Other planned permanent living arrangement (OPPLA). This is a permanency option only when other options such as reunification, adoption, or guardianship have been ruled out.

7/29/2021 1:37 PM Page 6 of 7

Wichita Region

	<u>JUL</u>	<u>AUG</u>	<u>SEP</u>	<u>OCT</u>	NOV	<u>DEC</u>	<u>JAN</u>	<u>FEB</u>	MAR	<u>APR</u>	MAY	<u>JUN</u>	Avg
Adoption	591	578	609	590	571	559	565	572	595	606	615	624	590
Custodianship /Guardianship	9	9	9	9	8	8	8	9	9	7	9	9	9
OPPLA*	130	127	124	127	134	134	134	126	128	127	133	128	129
Maintain in Family	9	10	9	15	10	8	10	10	2	3	1	1	7
Not Yet Established	0	0	0	0	0	0	0	0	0	0	0	0	0
Reunification	929	935	908	912	922	931	945	950	940	936	944	942	933
Total	1,668	1,659	1,659	1,653	1,645	1,640	1,662	1,667	1,674	1,679	1,702	1,704	



^{*}Other planned permanent living arrangement (OPPLA). This is a permanency option only when other options such as reunification, adoption, or guardianship have been ruled out.

Data Sourece: FACTS

7/29/2021 1:37 PM Page 7 of 7