

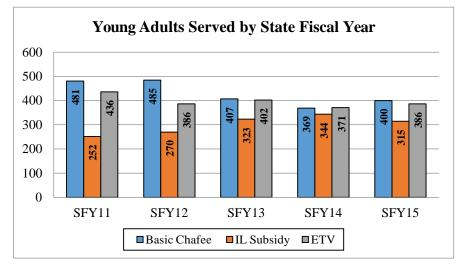
# Independent Living Program / Self-Sufficiency Services Annual Report SFY 2015 (July 1, 2014 – June 30, 2015)

This report examines five years of data for young adults who received financial assistance as part of Independent Living/Self-Sufficiency services through Prevention and Protection Services (SFY 2011-2015). Young adults may be eligible for Independent Living/Self-Sufficiency services including financial assistance if they meet specific eligibility criteria and were in the custody of the Secretary of Department for Children and Families, the Kansas Department of Corrections – Juvenile Services, or Tribal custody. The two primary funding sources for the Independent Living/Self-Sufficiency program are Chafee Foster Care Independence Program (CFCIP) and Educational Training Vouchers (ETV). CFCIP includes Basic Chafee funds and Independent Living Subsidy funds.

Basic Chafee funds may be used for services and supports to help young adults leaving foster care achieve self-sufficiency. Basic Chafee funds may be available to approved young adults through age 21. Independent Living Subsidy (IL Subsidy), a service funded through CFCIP, is used to assist with room and board expenses of young adults who were released from custody at age 18. IL Subsidy is available until age 21. ETV funds may be available to youth currently or previously in foster care for post-secondary education. ETV funds may be available to approved young adults up to age 23. The Kansas Foster Child Educational Assistance Act, commonly referred to as the Kansas Tuition Waiver, is available to young adults up to the age of 23 who enroll in undergraduate programs at recognized Kansas Board of Regents schools. Young adults may receive funding for services through Chafee, ETV, and the Kansas Tuition Waiver simultaneously.

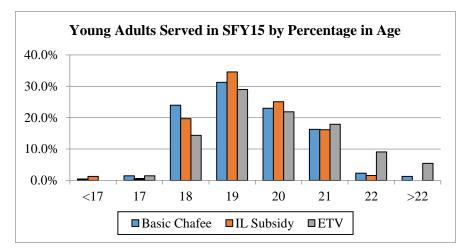
#### **Executive Summary:**

- In SFY2015, 400 young adults received Basic Chafee funds, and 315 young adults received the IL Subsidy.
- Post-secondary educational assistance was provided to 386 young adults through ETV in SFY2015.
- Total Basic Chafee and ETV payments increased in SFY2015 compared to SFY2014. IL Subsidy payments decreased in SFY2015 compared to SFY2014.
- In SFY2015, 233 young adults were approved to receive the tuition waiver. This is an increase from the number of young adults approved to receive the tuition waiver in SFY2014.



### Part I: Young Adults Served in Independent Living/Self-Sufficiency Program

Source: KAECSES and SMART via Self-Sufficiency Information System.



Source: KAECSES and SMART via Self-Sufficiency Information System.

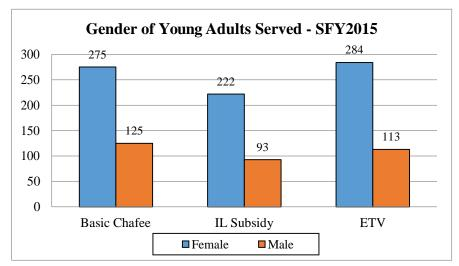
In SFY2015, 400 young adults received Basic Chafee funds, 315 received funding through the IL Subsidy, and 386 received ETV funding. Some young adults may have been served by multiple programs.

The number of young adults receiving the IL Subsidy increased 25% from 252 in SFY2011 to 315 SFY2015. The number of young adults receiving Basic Chafee funds decreased 17% from 481 in SFY2011 to 400 in SFY2015.

Some young adults may receive funding through multiple sources. A total of 742 (unduplicated) young adults received funding from at least one of these sources in SFY2015.

The largest percentage of young adults served by Basic Chafee, ETV and the IL Subsidy were 19 year olds (31.3% of young adults served by Basic Chafee, 29% of young adults served by ETV, and 34.6% of young adults served by the IL Subsidy).

The majority of young adults receiving Basic Chafee funds (57.3%) and the majority of young adults receiving the IL Subsidy (56.2%) were under the age of 20, while the majority of young adults receiving ETV funding (54.4%) were 20 years or older.



Source: Self-Sufficiency Information System and FACTS.

In SFY2015, the majority of young adults served by each of the programs were female. Of those receiving Basic Chafee funds, 68.8% were female, and 31.3% male. 70.5% of the young adults served by the IL Subsidy were female, and 29.5% were male. The breakdown for those served by ETV was 71.5% female and 28.5% male.

Of the 742 (unduplicated) young adults who received funding through at least one of these sources in SFY2015, 519 (70.0%) were female, and 223 (30.0%) were male.

## **Part II: Basic Chafee Funds**

In SFY 2015, the Basic Chafee payment total was \$240,147.71. This is a 6.1% increase compared to SFY 2014 payment totals. The number of young adults served in SFY2015 was up 8.4 % compared to SFY 2014. (Table 1).

Tuste II Duste Churce I unus I oung IIu					
	SFY2011	SFY2012	SFY2013	SFY2014	SFY2015
Young Adults Served	481	485	407	369	400
Payment Totals	\$378,423.44	\$312,569.62	\$304,936.78	\$226,249.30	\$240,147.71
Annual Average per Young Adult	\$786.74	\$644.47	\$749.23	\$613.14	\$600.37

#### Table 1: Basic Chafee Funds Young Adults Served SFY2010 - SFY2014

Source: KAECSES and SMART via Self-Sufficiency Information System.

The East and Wichita Region served the largest percent (29.4%) of young adults receiving Basic Chafee funds in SFY2015. (Table 2).

	2011	Percent	2012	Percent	2013	Percent	2014	Percent	2015	Percent
East	113	23.5%	110	22.7%	98	24.1%	108	29.3%	119	29.8%
Kansas City	104	21.6%	117	24.1%	119	29.2%	99	26.8%	80	20.0%
West	104	21.6%	114	23.5%	77	18.9%	58	15.7%	84	21.0%
Wichita	139	28.9%	144	29.7%	113	28.7%	104	28.2%	117	29.2%
Unable to Determine*	21	4.4%	0	0.0%	0	0.0%	0	0.0%	0	0.0%
Total	481	100.0%	485	100.0%	407	100%	369	100%	400	100%

#### Table 2: Basic Chafee Funds Young Adults Served by Region SFY2011 - SFY2015

\*County information was used to group information into the current Regional alignment and was not available on all records. Source: Self-Sufficiency Information System.

# Part III: Independent Living Subsidy

The Independent Living Subsidy (IL Subsidy) is a time-limited financial plan for youth between the ages of 18 and 21. It is used to assist with room and board expenses. The IL Subsidy is funded through the Chaffee Foster Care Independent Living Program. The maximum amount available to a young adult is \$350.00 monthly, and is based upon the young adult's income and need, with a step down scale every 6 months.

Tuble 5. Independent Living Subshuy 100	Tuble 3. Independent Elving Bubbley Toung Addits berved bi 12011 - 51 12015												
	SFY2011	SFY2012	SFY2013	SFY2014	SFY2015								
Young Adults Served	264	270	323	344	315								
Payment Totals	\$362,965.26	\$398,895.67	\$494,460.13	\$546,087.67	\$477,439.00								
Annual Average per Young Adult	\$1,374.87	\$1,477.39	\$1,530.84	\$1,587.46	\$1,515.68								

#### Table 3: Independent Living Subsidy Young Adults Served SFY2011 - SFY2015

Source: KAECSES and SMART via Self-Sufficiency Information System.

In SFY2015, 315 young adults received services through the IL Subsidy, with \$477,439.00 in total payments. This was a decrease from SFY2014 in both number served and total payments (Table 4). The average subsidy amount per young adult served in SFY2015 was \$1,515.68.

1										
	2011	Percent	2012	Percent	2013	Percent	2014	Percent	2015	Percent
East	79	29.9%	58	21.5%	107	33.1%	124	36.0%	82	26.0%
Kansas City	49	18.5%	52	19.3%	78	24.2%	80	23.3%	95	30.2%
West	82	31.1%	92	34.1%	84	26.0%	78	22.7%	87	27.6%
Wichita	43	16.3%	56	20.7%	54	16.7%	62	18.0%	51	16.2%
Unable to Determine*	11	4.2%	12	4.4%	0	0.0%	0	0.0%	0	0.0%
Statewide	264	100%	270	100%	323	100%	344	100%	259	100%

#### Table 4: Independent Living Subsidy Young Adults Served by Region SFY2011 - SFY2015

\*County information was used to group information into the current Regional alignment and was not available on all records. Source: KAECSES and SMART via Self-Sufficiency Information System.

# **Part IV: Education and Training Voucher Services (ETV)**

C C	SFY2011	SFY2012	SFY2013	SFY2014	SFY2015
Young Adults Served	436	386	402	371	386
Payment Totals	\$620,675.63	\$645,509.35	\$728,235.63	\$715,719.09	\$746,486.36
Annual Average per Young Adult	\$1,423.57	\$1,672.30	\$1,811.53	\$1,929.16	\$1,934.00

#### Table 5: Educational Training Voucher Young Adults Served SFY2011 – SFY2015

Source: KAECSES and SMART via Self-Sufficiency Information System.

In SFY2015, 386 young adults received ETV services. This was an increase of 4% compared from the number served in SFY2014 (Table 5). The total ETV funding increased 4.3% from \$715,719.09 in SFY2014 to \$746,486.36 in SFY2015. Regional distribution of young adults served continues to fluctuate, with the West Region serving a slightly larger percentage in SFY2015 than the other regions.

Table 0. Educational T	anng	ing voucher roung Adults berved by Region 5F 12011 - 5F 12015									
	2011	Percent	2012	Percent	2013	Percent	2014	Percent	2015	Percent	
East	93	21.3%	83	21.5%	99	24.6%	106	28.6%	99	24.9%	
Kansas City	116	26.6%	92	23.8%	102	25.4%	100	26.9%	100	25.2%	
West	100	22.9%	92	23.8%	85	21.1%	76	20.5%	118	29.7%	
Wichita	108	24.8%	118	30.6%	116	28.9%	89	24.0%	80	20.2%	
Unable to Determine*	19	4.4%	1	0.3%	0	0.0%	0	0.0%	0	0.0%	
Total	436	100%	386	100%	402	100%	371	100%	290	100%	

#### Table 6: Educational Training Voucher Young Adults Served by Region SFY2011 - SFY2015

\*County information was used to group information into the current Regional alignment and was not available on all records. Source: KAECSES and SMART via Self-Sufficiency Information System.

### Part V: Foster Care Educational Assistance Act Program (Tuition Waiver)

Initial Semester of	# of Youth Approved for Tuition Waiver										
Semester of Participation	SFY11 SFY12 SFY13 SFY14 SFY										
Fall	175	184	170	166	186						
Spring	80	61	69	62	62						
Summer	36	29	28	26	39						
Total	291	274	267	254	287						

Table 7: Young Adults Served through Tuition Waiver from SFY2011 - SFY2015

Source: Self-Sufficiency Information System

The Kansas Tuition Waiver Program waives tuition and required fees at state educational institutions in Kansas, including vocationaltechnical schools, community colleges, state universities, and technical colleges. The waiver is available to eligible young adults who are enrolled in undergraduate programs through the semester of their 23rd birthday.

In SFY2015, 233 new applicants were approved for the Tuition Waiver Program (Table 7). This is a 2.6% increase over the number of new applicants approved for the Tuition Waiver in SFY2014.

R:\PPS\Data-PI\IL\SSIS\SSIS\_Annual Report 2015