Agency Overview and Budget Summary

Presentation to Senate Social Services Committee

Budget Overview Department for Children and Family Services

Laura Howard, Secretary

Dan Lewien, Chief Financial Officer Rebekah Gaston, Policy Director



2 / 19 /2020

Agency Overview and Budget Summary

Chair McGinn and members of the committee:

Today I will present an overview of DCF, focusing on our budget and providing an update to you on key priorities and issues within DCF.

We look forward to working with you on the DCF budget.





Protect Children

Strengthen Families

Promote Adult Self Sufficiency



Major Program Areas

- Economic and Employment Services
- Prevention and Protection Services
- Rehabilitation Services
- Child Support Services
- Foster Care Licensing



Economic and Employment Services

- Economic and Employment Services (EES) provides a variety of programs that can help families achieve self-sufficiency. These include:
 - cash assistance (Temporary Assistance for Needy Families)
 - food assistance (Supplemental Nutrition Assistance Program)
 - child care assistance
 - employment assistance
 - energy assistance



Kansas Benefits Card Support 1-800-831-5235



Prevention and Protection Services

Prevention and Protection Services helps families and vulnerable adults by providing:

- protection services (PRC and investigations)
- family-based assessments
- family support services
- family preservation
- Families First prevention services
- foster care
- adoption services
- independent living services for older youth

Kansas Protection Report Center

1-800-922-5330



Rehabilitation Services

- Rehabilitation Services offers a variety of programs to meet the diverse needs of Kansans with disabilities, including:
 - vocational services
 - independent living
 - services for older Kansans who are blind or visually impaired
 - disability determination services on behalf of the Social Security Administration
 - end dependence grants



Rehabilitation Customer Service Center 1-866-213-9079



Child Support Services

- Child Support Services helps children receive the financial support necessary for their growth and development. The program assists by:
 - establishing parentage and orders for child support
 - locating non-custodial parents
 - enforcing child support orders
 - modifying support orders, as needed



Child Support Service Center 1-888-757-2445



Foster Care Licensing

- Foster Care Licensing regulates and monitors licensed facilities for children to enhance children's health and safety while in out of home placement. It assists by:
 - licensing and regulating foster homes and all other 24-hour-per-day, sevendays-per-week child care facilities
 - regulating child placing agencies
 - administering background checks and fingerprinting

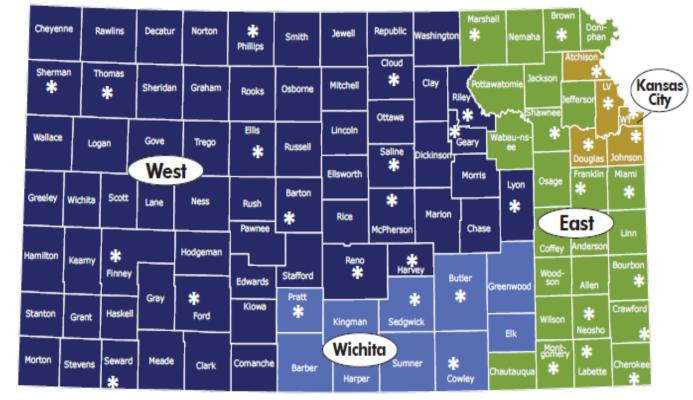


Foster Care Licensing and Background Checks http://www.dcf.ks.gov/Agency/GC/FCRFL/Pages/default.aspx



DCF Regions 4 Regions, 36 Service Centers

Headquarters East Region – Topeka 785 296-2500 Kansas City Region – KC 913 279-7000 West Region – Manhattan 785 776-4011 Wichita Region – Wichita 316-337-6314



* DCF Service Center



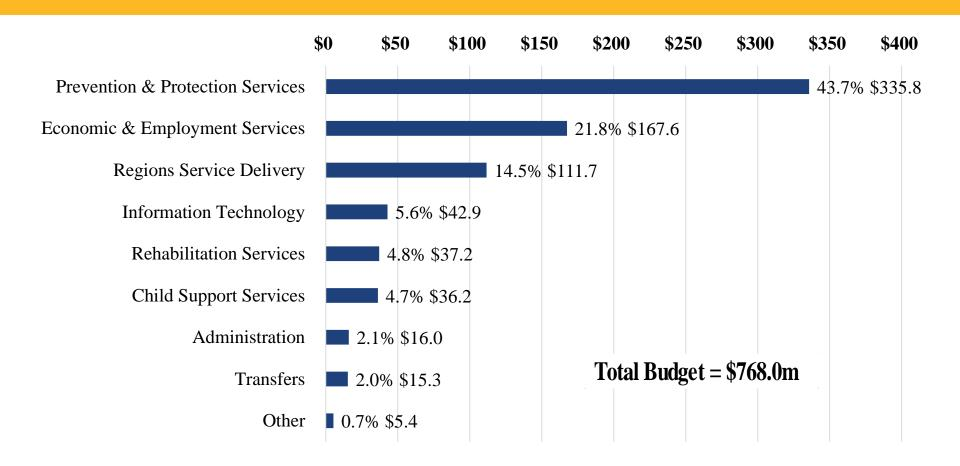
FY 2020 Budget Summary

Amounts in millions

Total Budget	FY 2019 \$663.7	FY 2020 \$768.0	Change \$104.4	Enterprise FY 2020 Funds \$0.1 0%
Positions	2,511.9	2,527.9	16.0	State General
Funding Sources				FundFederal\$335.8
State General Fund	\$294.9	\$335.8	\$41.0	Funds 44% \$404.4 Other
Other State Funds	\$24.7	\$27.7	\$3.0	\$404.4 Other 53% State
Federal Funds	\$344.0	\$404.4	\$60.3	Funds
Enterprise Funds	\$0.1	\$0.1	(\$0.0)	\$27.7
Total Funding	\$663.7	\$768.0	\$104.4	

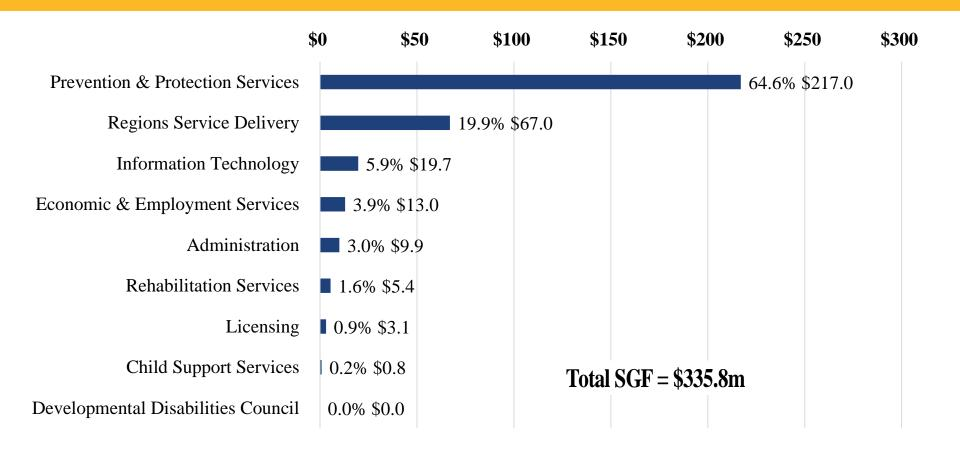


FY 2020 Expenditures by Program (in millions)



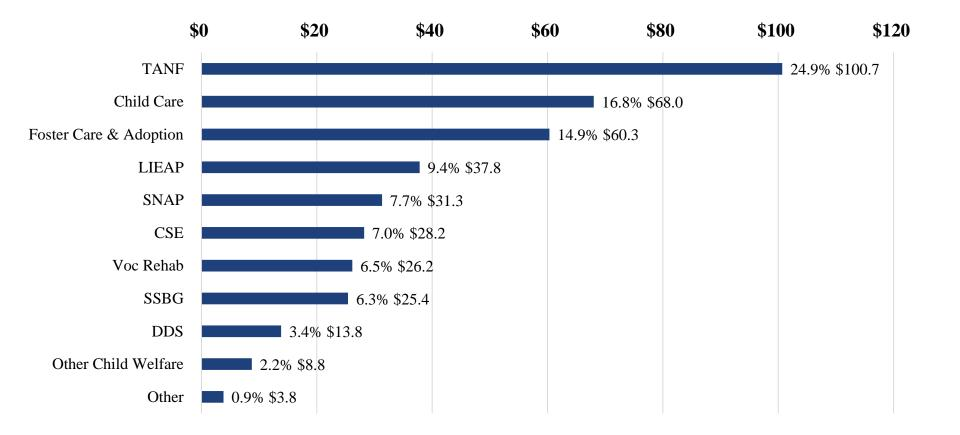


FY 2020 SGF by Program (in millions)



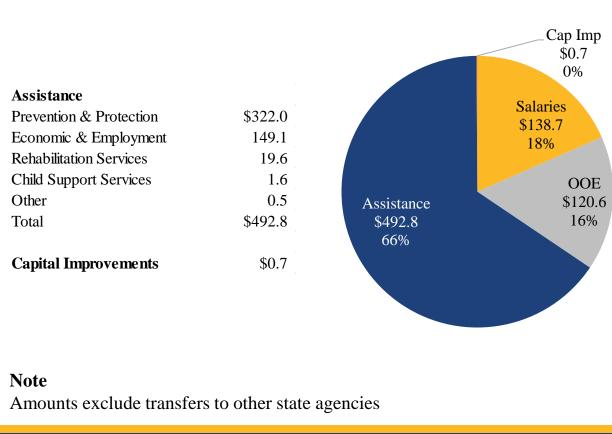


FY 2020 Federal Funds (in millions)





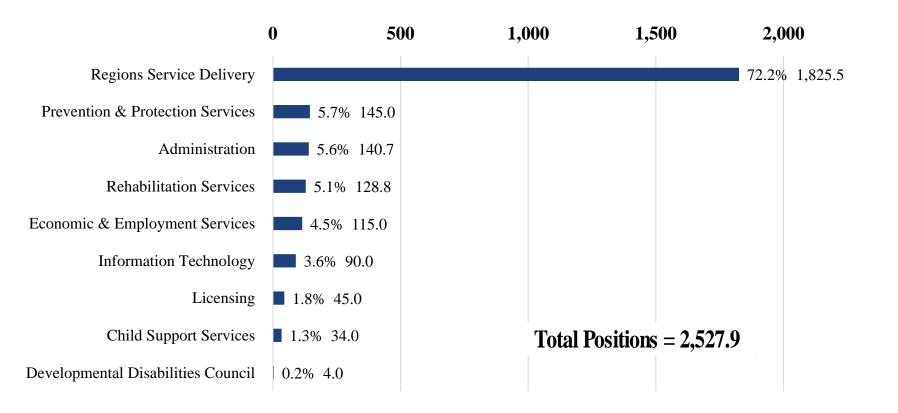
FY 2020 Expenditures by Category (millions)



Salaries	
Regions	\$94.2
Administration	8.5
Prevention & Protection	8.3
Economic & Employment	8.0
Information Technology	7.8
Rehabilitation Services	6.8
Licensing	2.4
Other	2.5
Total	138.7
OOE	
Child Support Services	\$32.4
Information Technology	35.1
Regions	17.4
Rehabilitation Services	10.8
Economic & Employment	10.4
Administration	7.5
Prevention & Protection	5.4
Licensing	1.4
Other	0.1
Total	\$120.6



FY 2020 Positions





FY 2020 Budget Additions

- The Governor's budget included one supplemental for the increase in the Adoption Assistance caseload.
- Caseload increases from the Fall 2019 Consensus Caseload process were funded.

FY 2020		
	All Funds	SGF
Supplemental	\$3,568,311	\$1,262,176
Fall 2019 Consensus Caseload		
TANF Cash Assistance	1,600,000	_
Foster Care	3,500,000	-
Subtotal	5,100,000	-
Total	\$8,668,311	\$1,262,176



Supplemental

Enhancement	Description	FY 2020	
		All Funds	SGF
Additional Adoption Assistance Subsidy	 In FY 2019, the caseload increased 7.3%, compared to an average 1.8% increase over the last five years, mainly because adoptions were finalized for several pending cases. 	\$3.57	\$1.26
Funds the increase in the Adoption Support caseload	 A 5.4% caseload increase is estimated for FY 2020. 		
	 The enhancement also covers the recent increase in court filing fees which DCF pays as part of the adoption process. 		



DCF Caseload Summary

Program		FY 2018 Actual	FY 2019 Actual	FY 2020 GBR	FY 2021 GBR	
Economic and Employmen	t Services					
TANF Cash Assistance	Average monthly persons	9,605	8,828	9,211	9,211	
	Assistance	\$13,143,547	\$12,086,745	\$12,600,000	\$12,600,000	
TANF Employment Services	Average monthly adults	2,818	2,319	2,243	2,243	
	Assistance	\$2,830,472	\$2,667,350	\$2,818,378	\$3,026,223	
SNAP (Food Assistance)	Average monthly persons	219,738	205,261	193,036	182,371	[1]
	Assistance	\$299,351,743	\$269,849,832	\$255,965,736	\$242,918,172	
SNAP Employment and Training	Average monthly adults	785	329	2,458	2,483	[2]
	Assistance	\$841,880	\$139,177	\$3,734,556	\$3,723,954	
Child Care Assistance	Average monthly children	9,263	8,823	11,881	12,226	[3]
	Assistance	\$38,373,468	\$39,953,590	\$60,380,617	\$64,647,258	
Kansas Early Head Start	Children	936	945	955	955	1
	Assistance	\$9,238,642	\$10,531,268	\$10,569,991	\$10,569,991	



DCF Caseload Summary

Program		FY 2018 Actual	FY 2019 Actual	FY 2020 GBR	FY 2021 GBR	
Prevention and Protection	on Services					
Child Protective Services	Investigations	28,375	34,424	37,429	40,697	
Community Services	Families	60	160	200	200	-
	Assistance	\$748,314	\$658,612	\$750,000	\$750,000	
Family Services	Assistance	\$1,575,296	\$1,608,153	\$1,901,881	\$1,901,881	-
Family Preservation	Families Referred	2,609	2,667	2,265	2,160	-
-	Assistance	\$12,062,379	\$12,021,382	\$12,000,000	\$12,000,000	
Families First	Assistance	\$0	\$0	\$12,773,000	\$19,773,000	-
Adult Protective Services	Investigations	7,658	8,548	9,096	9,958	-
	Assistance	\$211,257	\$227,034	\$296,407	\$250,950	
Reintegration/Foster Care	Average monthly children	7,274	7,420	7,600	7,600	-
-	Assistance	\$187,586,991	\$215,037,318	\$246,300,000	\$260,000,000	[
Adoption Support	Average monthly children	7,117	7,569	7,981	8,242	-
	Assistance	\$37,602,618	\$40,465,103	\$43,248,921	\$44,857,940	
Permanent Custodianship	Average monthly children	185	158	146	127	-
-	Assistance	\$646,685	\$552,556	\$510,697	\$442,678	
Independent Living	Persons	893	902	911	920	-
	Assistance	\$1,963,336	\$1,760,158	\$2,199,886	\$2,273,959	



DCF Caseload Summary

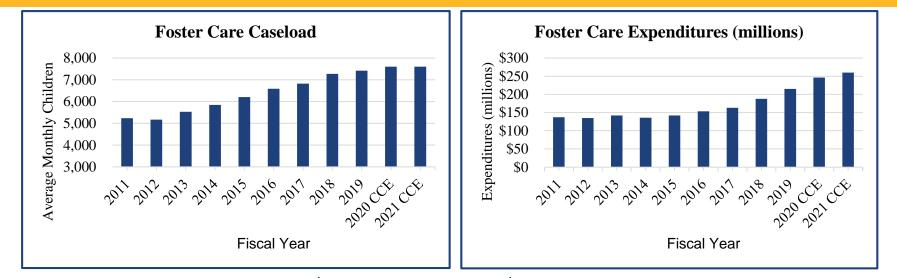
Program		FY 2018 Actual	FY 2019 Actual	FY 2020 GBR	FY 2021 GBR	
Child Support Services						
Child Support Collections	Average monthly cases Collections	139,518 \$209,481,817	138,412 \$214,673,562	139,419 \$220,507,252	141,327 \$227,680,926	
Rehabilitation Services						
Vocational Rehabilitation	Average monthly persons	6,767	7,473	7,633	7,680	
	Assistance	\$9,874,748	\$9,768,537	\$13,306,327	\$13,306,327	
Disability Determination Services	Claims Completed	29,017	34,100	27,945	31,000	[5]
-	Assistance	\$2,822,449	\$3,198,464	\$3,198,463	\$3,198,463	

Footnotes

- 1. SNAP benefits are not included in the agency's budget.
- 2. The SNAP Employment and Training Program increase represents the implementation of a new SNAP Work Program in late 2019.
- 3. Child care policies were revised to expand services to children in foster care and children in the SNAP Work Program. In addition, the child care work requirement was lowered from 28 to 20 hours per week.
- 4. The Reintegration/Foster Care assistance increase in FY 2020 reflects the cost of the new foster care agreements.
- 5. Due to staffing levels, some claims are processed by other states.

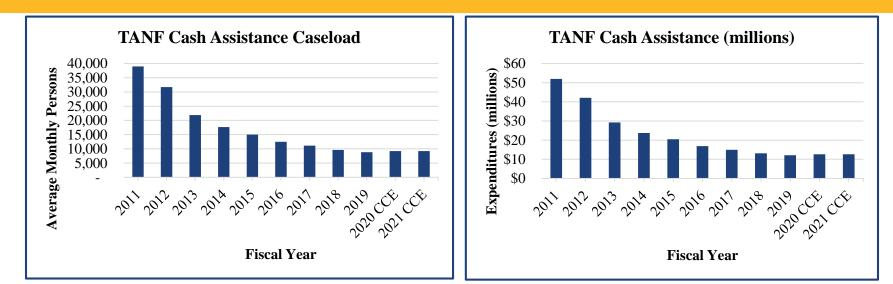


Foster Care Caseload



	Average		Average				
Fiscal	Monthly	Percent	Monthly Cost	Percent		Percent	
Year	Children	Change	per Child	Change	Expenditures	Change	SGF
2011	5,237	2.7%	\$2,181	0.6%	\$137,029,648	3.4%	\$88,952,881
2012	5,170	-1.3%	2,178	-0.1%	135,153,724	-1.4%	70,503,355
2013	5,531	7.0%	2,141	-1.7%	142,079,066	5.1%	79,661,269
2014	5,845	5.7%	1,938	-9.5%	135,912,260	-4.3%	75,709,596
2015	6,209	6.2%	1,907	-1.6%	142,106,090	4.6%	87,168,003
2016	6,586	6.1%	1,944	1.9%	153,619,045	8.1%	86,497,056
2017	6,825	3.6%	1,991	2.4%	163,070,689	6.2%	101,489,642
2018	7,274	6.6%	2,149	7.9%	187,586,991	15.0%	125,046,777
2019	7,420	2.0%	2,415	12.4%	215,037,318	14.6%	149,702,398
2020 CCE	7,600	2.4%	2,701	11.8%	246,300,000	14.5%	172,000,000
2021 CCE	7,600	0.0%	2,851	5.6%	260,000,000	5.6%	181,000,000

TANF Cash Assistance Caseload



	Average		Average				
Fiscal	Monthly	Percent	Monthly Cost	Percent		Percent	
Year	Persons	Change	per Person	Change	Expenditures	Change	SGF
2011	38,963	5.4%	\$111	-1.1%	\$52,003,065	3.4%	\$28,643,461
2012	31,730	-18.6%	111	-0.6%	42,114,608	-19.0%	20,022,677
2013	21,887	-31.0%	111	0.6%	29,221,343	-30.6%	8,137,497
2014	17,681	-19.2%	112	0.7%	23,770,891	-18.7%	3,203,981
2015	15,008	-15.1%	114	1.3%	20,442,060	-14.0%	-
2016	12,482	-16.8%	113	-0.5%	16,921,420	-17.2%	-
2017	11,139	-10.8%	112	-1.1%	14,940,494	-11.7%	303,093
2018	9,605	-13.8%	114	2.0%	13,143,547	-12.0%	117,616
2019	8,828	-8.1%	114	0.1%	12,086,745	-8.0%	-
2020 CCE	9,211	4.3%	114	-0.1%	12,600,000	4.2%	-
2021 CCE	9,211	0.0%	114	0.0%	12,600,000	0.0%	-

23

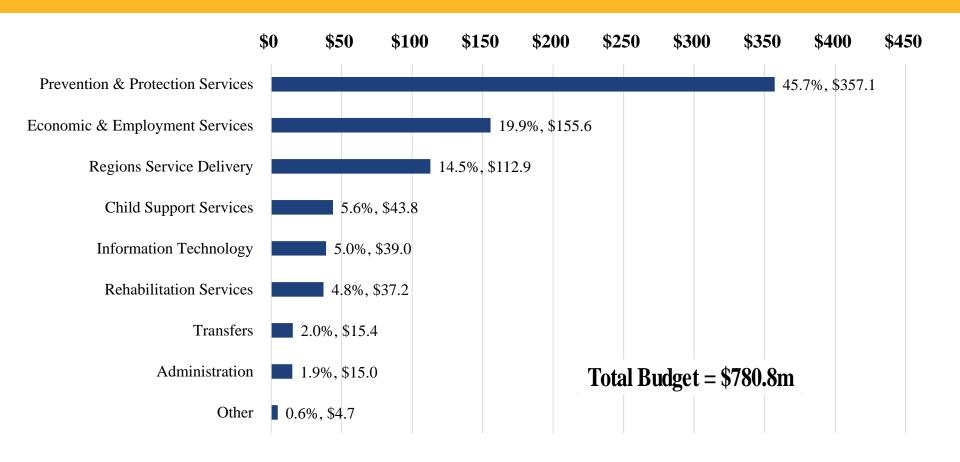
FY 2021 Budget Summary

Amounts in millions

	FY 2020	FY 2021	Change	FY 2021
Total Budget	\$768.0	\$780.8	\$12.8	State
Positions	2,527.9	2,545.9	18.0	Fund \$350.1 _45%
Funding Sources				Federal
State General Fund	\$335.8	\$350.1	14.2	Funds
Other State Funds	27.7	25.4	(2.2)	405.2
Federal Funds	404.4	405.2	0.8	52%
Enterprise Funds	0.1	0.1	0.0	Other State
Total Funding	\$768.0	\$780.8	\$12.8	Funds 25.4 3%

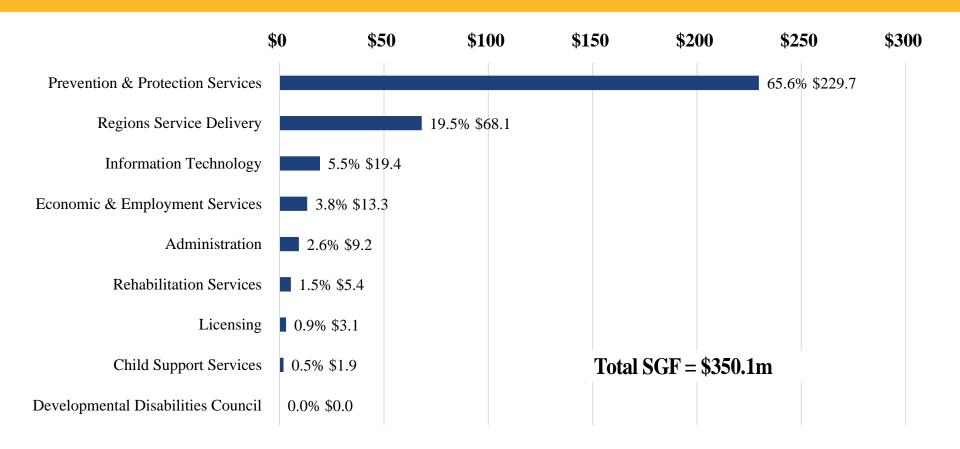


FY 2021 Expenditures by Program (in millions)



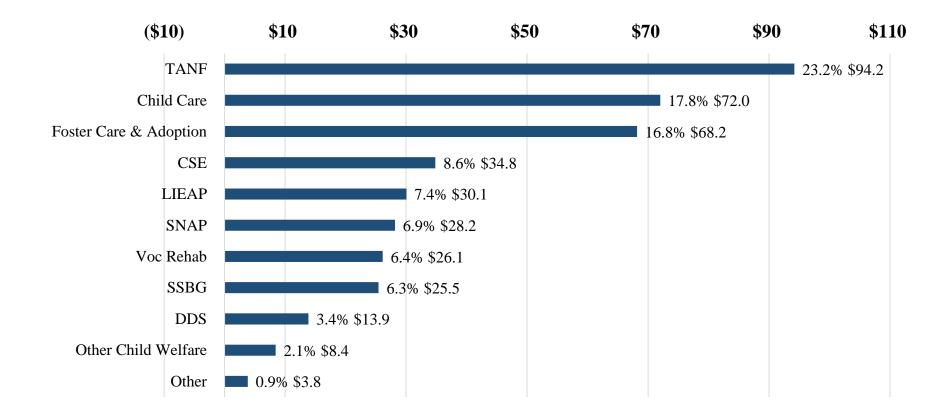


FY 2021 SGF by Program (in millions)



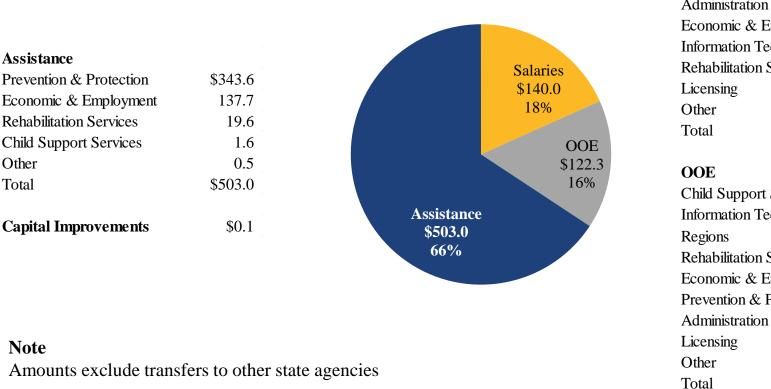


FY 2021 Federal Funds (millions)





FY 2021 Expenditures by Category (millions)



Salaries Regions \$95.7 Prevention & Protection 8.4 Administration 8.5 Economic & Employment 8.0 Information Technology 7.5 **Rehabilitation Services** 6.9 2.5 Licensing Other 2.5 \$140.0 Total OOE Child Support Services \$40.0 31.5 Information Technology Regions 17.1 **Rehabilitation Services** 10.8 Economic & Employment 9.9 Prevention & Protection 5.1



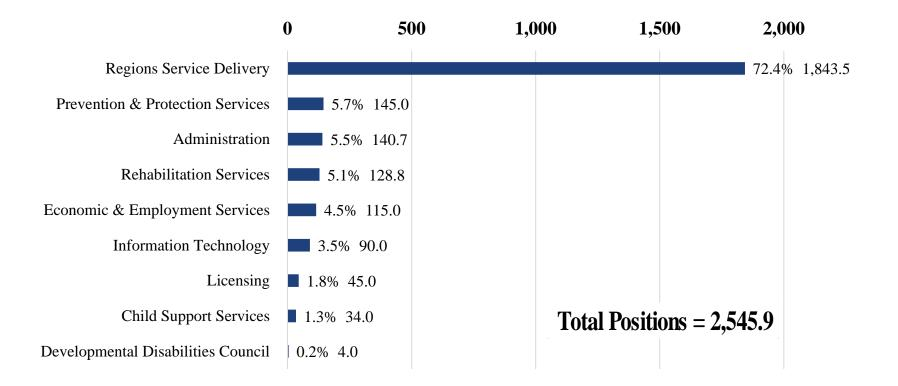
6.5

1.4

0.1

\$122.3

FY 2021 Positions





FY 2021 Budget Additions

- The Governor's budget included six enhancements targeting child welfare improvements and information systems upgrades.
- Caseload increases from the Fall 2019 Consensus Caseload process were funded.

FY 2021		
	All Funds	SGF
Enhancements	\$18,444,584	\$9,039,967
Fall 2019 Consensus Caseload		
TANF Cash Assistance	1,600,000	-
Foster Care	17,200,000	9,000,000
Subtotal	18,800,000	9,000,000
Total	\$37,244,584	\$18,039,967



Enhancement	Description	FY 2021	
		All Funds	SGF
Additional Adoption Assistance Subsidy	 A 3.3% caseload increase is estimated for FY 2021. 	\$5.18	\$1.75
Funds the increase in the Adoption Support caseload	 The enhancement also covers the recent increase in court filing fees which DCF pays as part of the adoption process. 		



Enhancement	Description	FY 2021	
		All Funds	SGF
Increase Protection and Prevention Services Staff Adds 10 positions to improve Child Protective Service supervisory ratio and to implement Team Decision Making process.	 Child Protective Service Supervisory Ratio Supervisory ratios impact the supervisor's ability to effectively monitor case activities and critical decisions on child removals. Currently the ratio is 1:7. The best practice standard for supervisor ratios in child and family services is 1 supervisor to 5 staff. This enhancement will bring the ratio closer to the standard. Team Decision Making (TDM) Facilitators TDM is a departure from traditional child welfare practice. TDM brings together parents, family, community members and others to assess the situation and determine how best to keep the child safe, instead of relegating this responsibility to a single caseworker. 	\$.71	\$.71



Enhancement	Description	FY 2021	
		All Funds	SGF
Increase Family First Prevention Services Grants and Case	 Adds \$7.0 million in prevention grants and 8.0 case manager positions. 	\$7.51	\$3.76
Management Staff	 The number of bids received by DCF exceeded last year's appropriation. 		
Expands and develops			
Families First Prevention services.	 Funds additional prevention services which DCF was unable to fund in the first round of grant awards. Brings grant total to \$20 million per year. 		
	 Funds prevention service models that were recently rated by the Clearinghouse. 		
	 Case managers would oversee risk/safety assessments, safety planning, service planning, and visitation with children and parents. 		



Enhancement	Description	FY 202	1
		All Funds	SGF
Comprehensive Child Welfare Information System	 Adds \$4.0 million to start the development phase of a new federally approved child welfare system. 	\$4.00	\$2.00
(CCWIS) Development	 A planning phase, which is underway, was funded with \$1.5 million and is a requirement to qualify for enhanced 50% federal participation. 		
Funds the start of the new Child Welfare System's development phase.	 Consolidates five fragmented child welfare systems with aging mainframe technology, unsupported operating systems, and outdated programming languages. 		
	 The new system will foster standard practices and lead to consistent and improved management decisions through improved reliability, accuracy, and timeliness. 		
	 The system development and implementation will occur in FY 2021-FY 2025. 		



Description	FY 2021	
	All Funds	SGF
 Data Center as a Services would move the state's servers and data storage to a more secure and higher reliability Tier 3 data center rating. The enhancement covers the expected increase in server rates billed by the Office of Information Technology. 	\$.51	\$.29
	 Data Center as a Services would move the state's servers and data storage to a more secure and higher reliability Tier 3 data center rating. The enhancement covers the expected increase in server rates 	 Data Center as a Services would move the state's servers and data storage to a more secure and higher reliability Tier 3 data center rating. The enhancement covers the expected increase in server rates



Enhancement	Description	FY 2021	
		All Funds	SGF
JAG-K Expansion	 The funding for this enhancement is from the Evidence-Based Juvenile Program State General Fund account. 	\$.54	\$.54
Expands the Kansas Jobs for America Graduates Program.	 \$350,000 is designated for the expansion of the Kansas Jobs for America's Graduates Program to additional districts. 		
	 The remaining \$189,000 would be used for JAG-K programs within the Juvenile Justice System. 		



Families First Prevention Services Act

- Families First Prevention Services provide evidence-based programs designed to prevent the need for foster care.
 - This initiative was funded by the 2019 Legislature.
 - The Governor's Budget Recommendation includes an expansion.
 - \circ The initial grants were effective October 2019.
 - Fourteen organizations across the state were awarded 18 grants.
 - An evaluation grant was issued to the University of Kansas Center for Research, Inc.



Practice Models

- In 2019, four practice models were launched that will fundamentally change child welfare.
- The models encompass better outcomes, engagement, equity and inclusivity.
- The models include:
 - Family Finding
 - Team Decision Making
 - Signs of Safety
 - Structured Decision Making



Work Programs

- Work programs are a priority in the Economic and Employment Support and Rehabilitation Services programs.
- The work programs include:
 - Temporary Assistance for Families work program for adult TANF recipients
 - Generating Opportunities to Attain Lifelong Success (GOALS) for adults in families receiving SNAP, but not TANF
 - Supplemental Nutrition Assistance Program Employment and Training for adults who receive food assistance
 - Vocational Rehabilitation for adults with disabilities
 - Pre-Employment Transition Services empowers youth with disabilities to achieve their highest potential



Child Care / Universal Infant Referral

- Policy changes were made in 2019 to expand access to child care assistance with the goal of sustaining employment or participating in employment programs:
 - Reduced minimum work hours from 28 to 20 per week
 - Expanded Child Care Assistance to include the children of GOALS participants
 - Expanded Child Care funds to foster children
- Implemented the Universal Infant Referral policy associated with child protective services cases.



Class Action

- *Katharyn McIntyre at al. v. Laura Kelly* is a class action lawsuit alleging violations of federal law and constitutional violations.
- The allegations include:
 - Subjecting children in foster care to extreme housing disruption
 - Failing to provide children in custody with mandated mental health and behavioral health screening, diagnostic services, and treatment.
- Mediation began on November 12, 2019.
- Confidential settlement negotiations are in progress.



Crossover Youth

- "Crossover youth" have interacted with both the juvenile justice system and the child welfare system.
- Workgroups have found a limited ability to identify and track these youth across the two systems.
- DCF is collaborating with the Department of Corrections to implement the Georgetown Crossover Youth Practice Model.
- DCF is committed to working across silos to ensure the needs of crossover youth are met, regardless of their point of entry or label.



CareMatch

- "CareMatch" is the new Kansas placement matching system for children in foster care.
- CareMatch was launched October 1, 2019.
- The system allows Kansas to manage the appropriate placement of children within the network of foster care providers, when relatives or kinship placements are not available or appropriate.
- Workers can now perform searches in seconds to match a child's characteristics with care providers who can meet their needs.



Child Welfare System Task Force

- Three of the top five Child Welfare Task Force recommendations were funded and are being implemented:
 - Investing in the child welfare work force
 - Planning for a new information system
 - Implementing the Families First Prevention Services Act
- Tier 2 recommendations are also being implemented:
 - Relative search, with the implementation of Family Finding, which prevents children from coming into custody for non-abuse neglect
 - Referring infants encountered by DCF to services in their community
 - Information sharing on crossover youth with the Department of Corrections, the Kansas Bureau of Investigation, and the judicial branch.



Human Trafficking

- The agency's efforts to combat sex and labor trafficking are led by Prevention and Protection Services staff.
- The agency collaborates closely with the Human Trafficking Advisory Board and other cabinet agencies to prevent, reduce, and respond to human trafficking.
- Youth who run from a foster placement are at a heightened risk of being trafficked.
- When a youth is recovered, their safety and well-being is assessed.



Residential Treatment Facilities

- Psychiatric Residential Treatment Facilities (PRTF) provide out-ofhome residential psychiatric treatment to youth whose needs cannot be effectively and safely met in a community setting.
- PRTF stays are extended and have waiting lists.
- The Families First Prevention Services Act now allows a separate classification of congregate care: Qualified Residential Treatment Program (QRTP).
- While PRTFs are in-patient psychiatric facilities, QRTPs are similar to group homes with advanced standards of care and enhanced levels of service.
- The agency expects up to 232 accredited QRTP beds.



Legislative Priorities

The agency's legislative priorities involve:

- Adult Protective Services
 - Update the Adult Protective Services statutes
- Support legislation to remove barriers to TANF, Food Assistance, and Child Care Assistance
 - Lifting barriers will allow more Kansans to fully participate in employment and training services, and lead to self-sufficiency.



Comprehensive Child Welfare Infor. System

- The new Child Welfare Information System will modernize state child welfare systems, as well as develop and support interfaces between the various agencies serving the Child Welfare and Adult Protectives Services programs.
 - An Advanced Planning Document for the new system was approved by the federal Administration for Children and Families, Health and Human Services.
 - With this approval, planning costs can now be matched with a 50 percent federal share.
 - Upon the selection of a vendor and contract approval, the new system will be developed in FY 2021.



Priorities & Issues Child Support Study

- After almost 20 years of privatization, Child Support Services engaged Midwest Evaluation and Research, LLC, to assess the Kansas Title IV-D Child Support Enforcement Program.
 - The assessment started in November 2019; the expected completion date is June 2020.
 - The assessment will examine:
 - Aspects of the program that are performing well
 - Areas needing improvement
 - Meaningful metrics for both program operations and stakeholder/consumer interaction with the program



Priorities & Issues TANF Requests for Proposals

- In line with the agency's renewed commitment to transparency, FY 2021 TANF grants will be awarded through competitive bids.
- In 2019, grants were awarded Kansas-based organizations through requests for proposals for domestic violence and sexual assault services as well as Kansas Early Head Start programs.
- In early 2020, the agency will release the RFPs for Youth and Family Stability Programs and Early Childhood Home Visitation Programs.



Addition	FY 2019		FY 2020	
	All Funds	SGF	All Funds	SGF
42 Additional Child Welfare Staff	\$415,526	\$401,148	\$2,654,891	\$2,563,031
 26 child welfare positions were added in FY 2019 An additional 16 positions were added in FY 2020 				
Status				
 All of the new positions were filled by August 2019. As vacancies occur, the positions are filled. 				
 37.0 positions were deployed in the regions to meet the rising number of child welfare investigations 				
 2.0 positions were added in the Protection Report Center to address the increase in child abuse and neglect reports 				

 3.0 were added to the Protection and Prevention Administration Program.



Addition	FY 2019		FY 20	20
	All Funds	SGF	All Funds	SGF
New Families First Prevention Services Act (FFPSA) Prevention Grants			\$13,000,000	\$6,500,000
In a major departure, the Families First Prevention Services Act authorized federal foster care funds for prevention services with a 50% match.				
 Status 14 organizations were awarded 18 grants starting October 1, 2019. Grants were issued for the following purposes: Substance Use Disorder (3) Mental Health (5) Kinship Navigation Services (1) Parent Skill Building (8) FFPSA grant evaluation (1) 				



Addition	FY 2019		FY 2020	
	All Funds	SGF	All Funds	SGF
Family Preservation			\$1,806,705	\$0
 \$1,086,705 from the Children's Initiative Fund was added to Family Preservation services. Combined with an additional \$143,621 in federal foster care funds, the increase brought the annual budget to \$12.0 million. 				
 Status Three agencies were awarded grants spanning four catchment areas. The grants started January 1, 2020. Services were redesigned to better meet the needs of families and increase the effectiveness of the services. Services will be determined by the severity of the family's needs through a two-tiered service process. 				



Addition	FY 2019		FY 2020	
	All Funds	SGF	All Funds	SGF
Comprehensive Child Welfare Information System (CCWIS)			\$300,000	\$150,000
 \$300,000 was added for the planning phase for a new Child Welfare information system. This is in addition to \$750,000 added by the 2018 Legislature that was reappropriated to FY 2020. The remaining \$450,000 needed to reach \$1.5 million was reappropriated from other agency savings. 				
Status				
 A request for proposals resulted in four bids which are currently being evaluated. Following HHS approval of the final contract, the CCWIS Planning Project will be initiated during Feb-May 2020. 				



Addition	FY 2019		FY 20	20
	All Funds	SGF	All Funds	SGF
Kansas Eligibility and Enforcement System (KEES) Upgrades	\$3,675,605	\$1,581,613	\$7,097,024	\$3,053,849
 The KEES software upgrade, cloud transformation initiative and imaging strategy started in FY 2019 and will be completed in FY 2020. The funds added to the DCF budget supplement the KDHE funds to complete this phase of the upgrade. 				
Status				

• The upgrades are in progress.



Addition	FY 2019		FY 2020	
	All Funds	SGF	All Funds	SGF
Partial Funding for Data Center as a Service			\$1,972,207	\$1,096,162
 Data Center as a Service is an Office of Information Technology initiative which will move the state's servers, data storage and disaster recovery activities to a more secure and reliable Tier 3 data center. 				
• The Legislature partially funded the estimated cost to DCF.				
 Status OITS has not started the DCF phase. 				
 The most recent plan was a pilot test in January followed by a rollout completed by June 2020. 				



Questions?

